

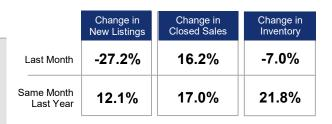
## Market Report | December 2024

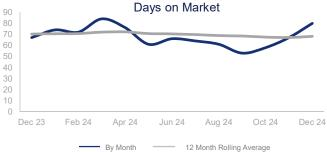
## WASHINGTON COUNTY

## Highlights:

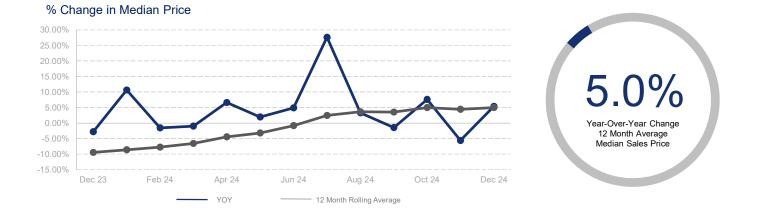
- Median Sales Price is up 5.0% over a 12 month rolling average and up 5.4% from the same month last year.
- Inventory of Homes for Sale is up 13.0% over a 12 month rolling average and up 21.8% from the same month last year.
- Closed Sales are up 7.4% over a 12 month rolling average and up 17.0% from the same month last year.







	December 2023		December 2024	+ / -	12 Month Avg	+ / -
New Listings	265	$\overline{}$	297	12.1%	517	11.5%
Pending Sales	243	$\frown$	271	11.5%	358	4.7%
Closed Sales	270		316	17.0%	326	7.4%
Median Sales Price	\$483,500	$\sim\sim\sim\sim$	\$509,450	5.4%	\$528,135	5.0%
Average Sales Price	\$585,388	$\sim\sim\sim\sim$	\$599,799	2.5%	\$637,226	6.0%
List to Sale Price Ratio	96.0%	$\checkmark \sim \sim$	95.9%	-0.1%	96.3%	-4.6%
Days on Market	67	$\sim\sim$	80	19.4%	68	-2.9%
Inventory of Homes for Sale	1205		1468	21.8%	1369	13.0%
Months Supply of Inventory	3.8	$\sim$	4.4	14.9%	4.1	5.6%
Single Family Permits	173	$\sim\sim$	161	-6.9%	160	-2.6%



## The source of the data for this report is the MLS, Local Association of Realtors and Construction Monitor.