

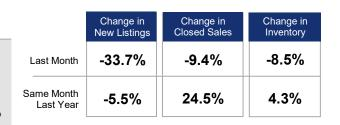
## Market Report | November 2024

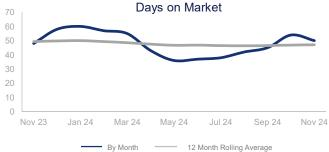
## DAVIS COUNTY

## Highlights:

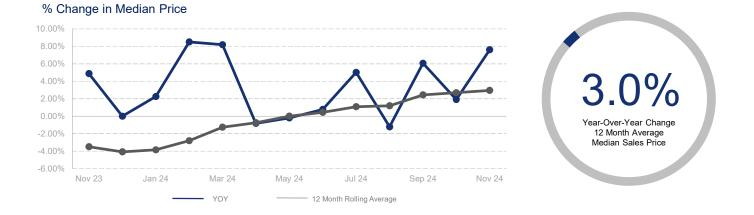
- Median Sales Price is up 3.0% over a 12 month rolling average and up 7.6% from the same month last year.
- Inventory of Homes for Sale is down 0.7% over a 12 month rolling average but up 4.3% from the same month last year.
- List to Sales Price Ratio is down 3.5% over a 12 month rolling average but up 0.4% from the same month last year.







	November 2023		November 2024	+ / -	12 Month Avg	+ / -
New Listings	275	$\overline{}$	260	-5.5%	357	0.0%
Pending Sales	211	<u> </u>	188	-10.9%	257	-4.4%
Closed Sales	216		269	24.5%	285	0.4%
Median Sales Price	\$499,000	$\checkmark \sim \sim$	\$537,000	7.6%	\$513,291	3.0%
Average Sales Price	\$561,576	$\checkmark \sim \sim$	\$596,136	6.2%	\$564,572	3.9%
List to Sale Price Ratio	96.5%	$\checkmark \sim$	96.9%	0.4%	97.3%	-3.5%
Days on Market	48	$\frown$	50	4.2%	47	-4.6%
Inventory of Homes for Sale	724	$\checkmark$	755	4.3%	679	-0.7%
Months Supply of Inventory	2.5	$\checkmark$	2.6	4.0%	2.4	7.5%
Single Family Permits	4	$\sim\sim\sim$	25	525.0%	25	5.2%



The source of the data for this report is the MLS, Local Association of Realtors and Construction Monitor.