
SANPETE COUNTY October 2022



Offered at \$2,200,000 1100 S 70 W | Mt. Pleasant, UT 84629 MLS# 22-236940



We provide the most trusted real estate market research in a dozen different real estate markets throughout California, Nevada, Texas and Utah to help you make smart decisions regarding your next real estate move.



Market Report | October 2022

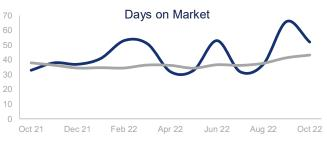
SANPETE COUNTY

Highlights:

- Median Sales Price is up 11.9% over a 12 month average and down 20.5% • from the same month last year.
- Months Supply of Inventory is up 65% over a 12 month average. ٠
- Closed Sales are down 16% over a 12 month avg and down 11.5% from the • same month last year.

	Change in New Listings	Change in Closed Sales	Change in Inventory
Last Month	-10.0%	31.8%	-14.8%
Same Month Last Year	-40.0%	11.5%	50.7%

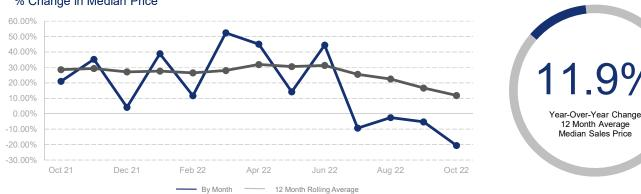




12 Month Rolling Average

- By Month

October 2021 October 2022 + / -+/-12 Month Avg 45 27 -40.0% 33 17% **New Listings** Pending Sales 31 32 3.2% 26 5% **Closed Sales** 26 29 11.5% 24 16% Median Sales Price \$382,500 \$304,000 -20.5% \$357,773 12% \$453,919 \$344,124 -24.2% \$387,225 8% Average Sales Price 94.0% 88.5% 92.9% List to Sale Price Ratio -5.9% -4.0% Days on Market 33 52 57.6% 43 14% 69 104 50.7% Inventory of Homes for Sale 84 104% Months Supply of Inventory 2.7 4.1 54.5% 3.3 65% Single Family Permits 10 15 50.0% 8 -51%



% Change in Median Price