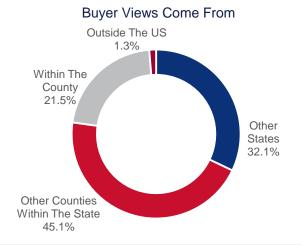
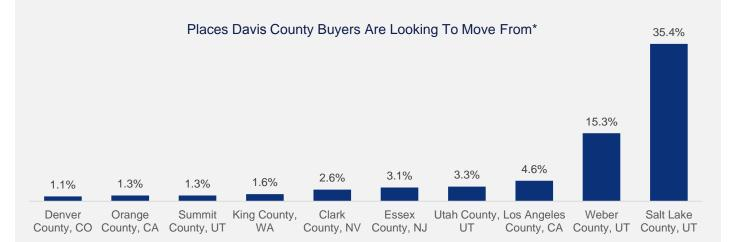


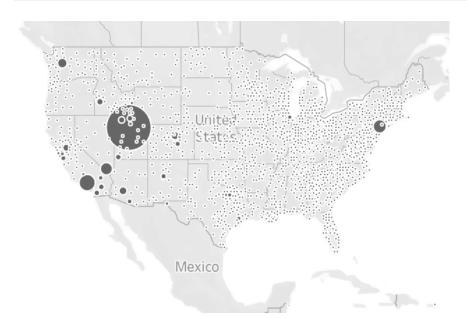
2021 Q2 DAVIS COUNTY GEOGRAPHIC DEMAND

## Highlights:

- With respect to the demand for Davis County, 21.5% comes from within.
- Other counties within Utah make up 45.1% of demand. These include Salt Lake, Weber, and Utah Counties.
- International buyers make up 1.3% of demand.







The source of the data for this report is 2021 Q2 search data on realtor.com. https://www.realtor.com/research/reports/cross-market-demand/ \*Excludes international and local county views

## OUR RESEARCH

Monthly Updates LOCAL MARKET REPORTS

Where Do Buyers Come From? DEMAND SNAPSHOT

Just Published! 2021 MIDYEAR RESIDENTIAL REVIEW

## erabrokers.com/research