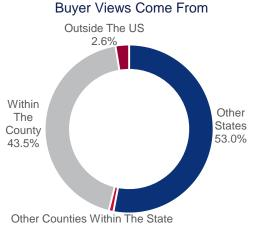
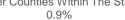


2021 Q2 CLARK COUNTY GEOGRAPHIC DEMAND

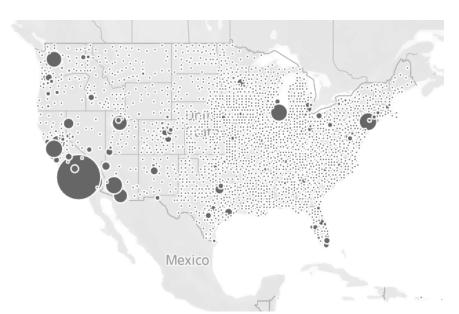
## Highlights:

- With respect to the demand for Clark County, 43.5% comes from within.
- Other counties within Nevada make up 0.9% of demand.
- International buyers make up 2.6% of demand.









The source of the data for this report is 2021 Q2 search data on realtor.com. https://www.realtor.com/research/reports/cross-market-demand/ \*Excludes international and local county views

## OUR RESEARCH

Monthly Updates LOCAL MARKET REPORTS

Where Do Buyers Come From? DEMAND SNAPSHOT

Just Published! 2021 MIDYEAR RESIDENTIAL REVIEW

## erabrokers.com/research